## Canon



## **Aplio** a450

Advanced. Integrated. Seamless.





### **Aplio** *a450*

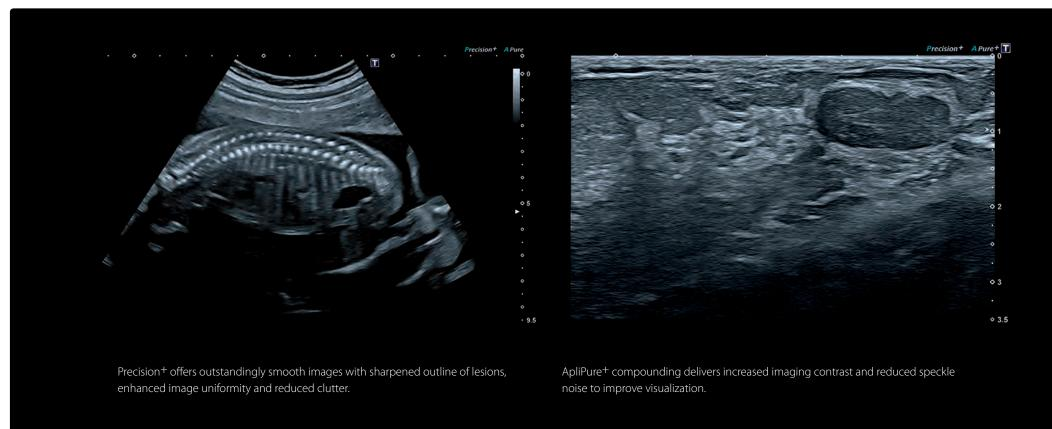


## Advanced. Integrated. Seamless.

Aplio a450 is a feature-rich solution that can be scaled to suit a wide range of diagnostic portfolios. Premium image quality and intuitive operation inherited from Canon Medical's top-of-the-line equipment help you ensure outstanding productivity and throughput. Advanced imaging technologies help to further increase clinical confidence, even in the most demanding cases.

## Boost your clinical confidence

Aplio's powerful imaging technologies provide you with better image quality with reduced clutter, strengthened signal and improved visualization. Aplio a-series' unique aBeam architecture provides the capability to ensure that all of Aplio's unique imaging technologies work together seamlessly for greater uniformity across all applications.

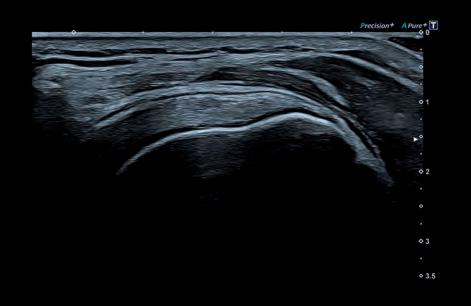


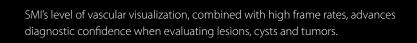


#### Better diagnostics start here

Designed to increase efficiency, the system's lightweight transducers feature outstanding clinical versatility, ergonomic shapes and thin, super-flexible cables. Aplio a450 is compatible with a wide range of transducers from across the Aplio product range, ensuring high productivity while helping reduce cost for specialty probes.







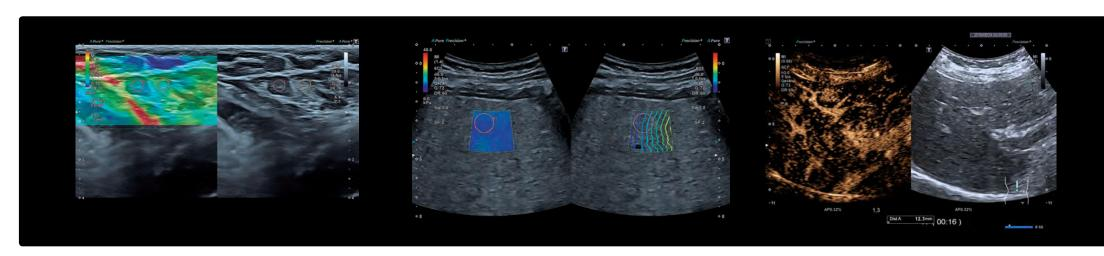
# Increase your confidence, expand your capability

Aplio a-series' suite of advanced imaging and quantification functions provides the metrics to help you quickly diagnose with confidence. Accurate visualization and reliable measurements help optimize your patients' clinical pathway.



#### Better intercostal access\*

Aplio's thin convex transducers are ideally suited for intercostal scanning. The new biopsy attachment with minimized blind area and selectable puncture angle facilitates optimal puncture conditions for each patient.



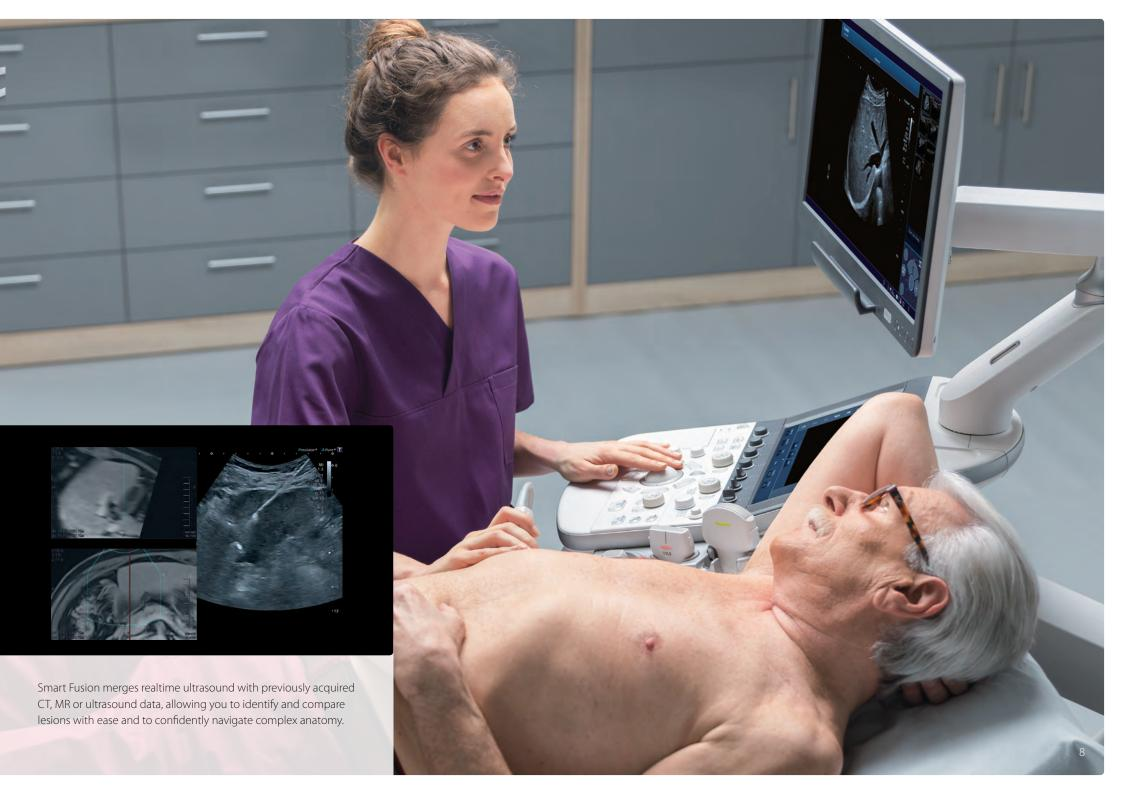
The system's comprehensive strain elastography suite with raw data functionality assists you in localizing and assessing palpable masses with high accuracy, sensitivity and reproducibility.

Aplio's shear wave technology provides a quantitative measure and realtime display of tissue elasticity in a variety of clinical settings. Smart Maps help you visually assess propagation and the quality of an elastogram.

Aplio's comprehensive CEUS\*\* imaging and quantification package allows you to assess perfusion dynamics in a wide range of clinical settings, including specialized exams.

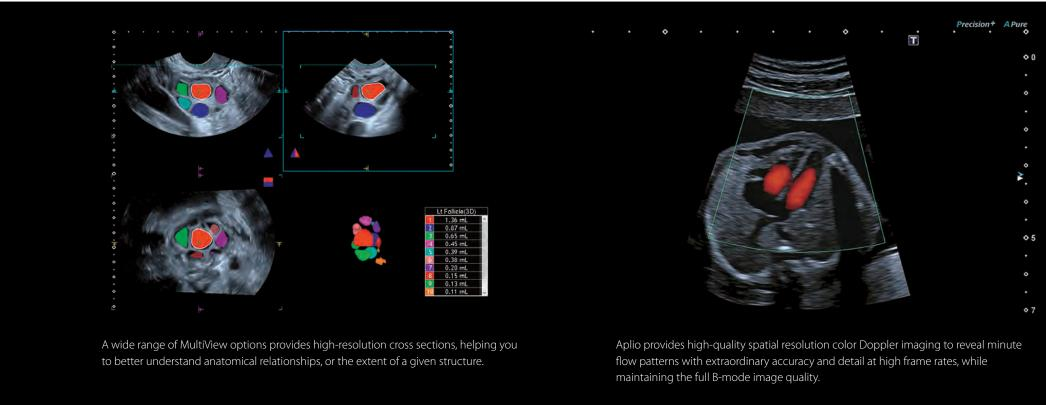
<sup>\*</sup>Compared with standard width transducers

<sup>\*\*</sup>See Lumason® full prescribing information.



# Exceptional detail for a more confident diagnosis

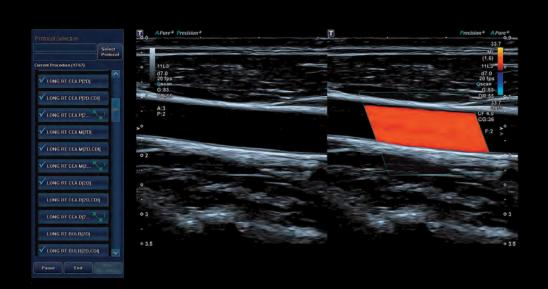
Both the busy clinician and the patient can benefit from high-resolution 2D imaging and volumetric ultrasound. Aplio's comprehensive volume imaging suite extends your diagnostic capabilities into the next dimension of imaging with extraordinary image quality and workflow.



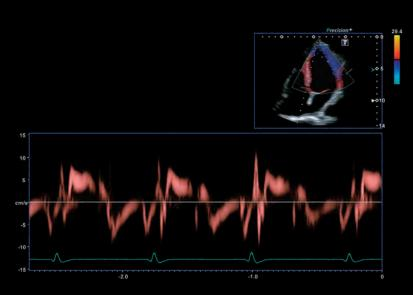


# Accurate quantification, regional myocardial function


Functional assessment is at the heart of cardiovascular imaging. By providing valuable additional information in easy-to-understand visual, parametric or quantitative formats, advanced clinical functions can help you get your diagnostic answer faster and more reliably.

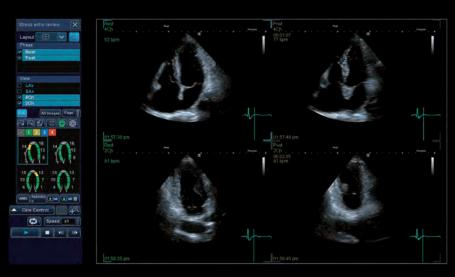


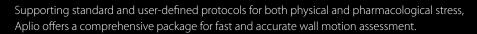
Aplio's clinical protocol assistant provides a reliable method to ensure that complex exams are done consistently patient after patient. Once activated, a clear, easy-to-read menu will guide you step by step through the entire exam.



Aplio provides you with high frame rate Tissue Doppler images and Pulsed-Wave-TDI traces for a precise timing of cardiac events in both visual and quantitative formats.









Aplio's advanced Wall Motion Tracking technology provides immediate visual and quantitative access to global and regional myocardial wall motion dynamics.





## Aplio makes your work flow

Aplio provides a host of intelligent workflow support and automation tools, helping you to achieve rapid results with consistent high quality.



### Designed with our users in mind

Smaller and lighter,\* Aplio a450 is easy to maneuver. With over 36 cm panel height adjustment, lateral slide and a fully articulating monitor arm, Aplio a450 helps you to optimally adjust the console to virtually any scanning position.



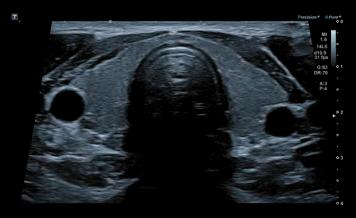
## Switch to auto-pilot

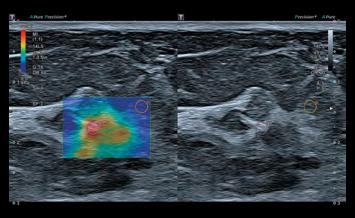
Aplio's context-sensitive user interface is designed to make your imaging task simpler and quicker. While automated settings can deal with routine clinical needs, you always retain control over all imaging parameters when needed.

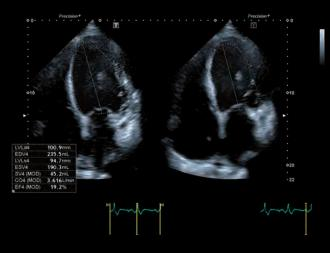


The mode-sensitive on-screen navigation for the central trackball boosts your workflow and efficiency. By visually guiding you through the exam, it allows you to adapt and operate the system within a few minutes.









Realtime QuickScan allows you to achieve greater consistency in your exams by ensuring that superb image quality is the benchmark.

Aplio's embedded raw data architecture allows you to optimize, review, analyze and report clinical data anytime with no loss of functionality.

A range of automated measurement and analysis tools helps you increase accuracy, consistency and speed of your exams.

### **Aplio** a-series

Follow us: https://us.medical.canon





#### Canon

CANON MEDICAL SYSTEMS USA, INC.

https://us.medical.canon

2441 Michelle Drive, Tustin CA 92780 | 800.421.1968

©Canon Medical Systems, USA 2019. All rights reserved. Design and specifications subject to change without notice.

Aplio, ApliPure, Dynamic Flow and Made for Life are trademarks of Canon Medical Systems Corporation. YouTube logo is a trademark of Google Inc. TWITTER, TWEET, RETWEET and the Twitter logo are trademarks of Twitter, Inc. or its affiliates. LinkedIn, the LinkedIn logo, the IN logo and InMail are registered trademarks or trademarks of LinkedIn Corporation and its affiliates in the United States and/or other countries. Lumason is a registered trademark of Bracco Diagnostics Inc. Canon Medical Systems Corporation meets internationally recognized standards for Quality Management System ISO 9001, ISO 13485. Canon Medical Systems Corporation meets the Environmental Management System standard ISO 14001.

Disclaimer: Some features presented in this brochure may not be commercially available on all systems shown or may require the purchase of additional options. Please contact your local Canon Medical Systems representative for details.

Made For life